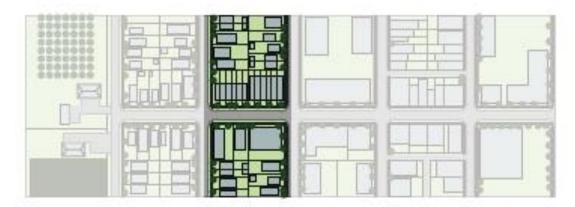
7.2 NEW GREENFIELD DEVELOPMENT RESIDENTIAL TWO ZONE



7.2.1 Permitted Uses

- a) Street townhouses;
- b) Second dwelling units; and
- c) Uses, buildings and structures accessory to the foregoing uses.

7.2.2 Zone Requirements for Second Dwelling Units

Please refer to Section 3.28

7.2.3 Zone Requirements Street Townhouse with Attached Garage

Lot Frontage The minimum lot frontage shall be 6.0m per unit, with a minimum

frontage of 7.2m for interior end units and 9.0m for exterior end

units.

Lot Depth The minimum lot depth shall be 29.0m

Building Height The maximum building height shall be 12.0m or 3 storeys, whichever

is less.

Front Yard The main front wall of the dwelling shall be built within 3.0m and

5.0m of the front lot line.

Side Yards The minimum side yard shall be 1.2m. The minimum corner side

yard shall be 3.0m

Rear Yard The minimum rear yard setback shall be 6.0m

Garage The garage shall be set back a minimum of 6.0m from the front lot

line or corner side yard lot line. The garage door width shall not exceed 65% of the width of the lot or 6.0m, whichever is less, or if facing the exterior side lot line, a maximum of 20% of the lot depth.

Porches and Steps Porches and associated steps may encroach to within 1.0m of the

front lot line and/or the corner side yard lot line. Porches must have

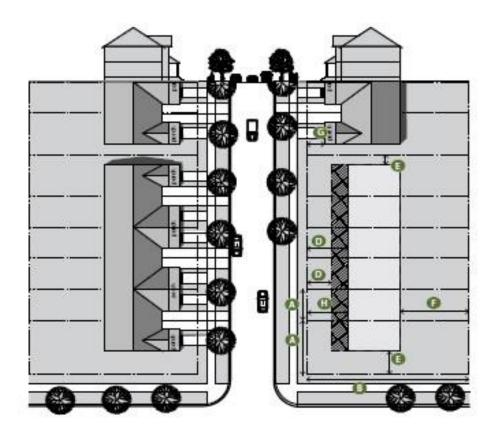
a minimum depth of 1.5m.

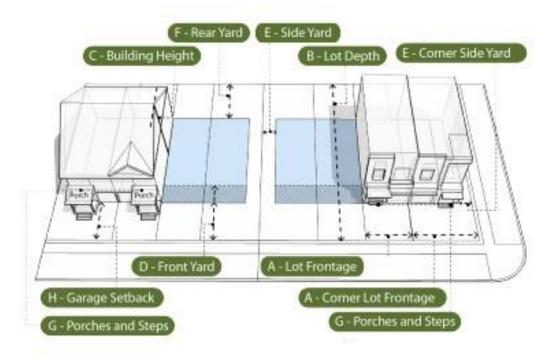
Street Townhouse with Attached Garage Typologies





Demonstration Streetscape





7.2.4 Zone Requirements Street Townhouse with Rear Lane

Lot Frontage The minimum lot frontage shall be 6.0m per unit, with a minimum

frontage of 7.2m for interior end units and 9.0m for exterior end

units.

Lot Depth The minimum lot depth shall be 32.0m

Building Height The maximum building height shall be 12.0m or 3 storeys, whichever

is less. The height of a detached garage shall not exceed 7.0m or 2

storeys, whichever is less.

Front Yard The main front wall of the dwelling shall be built within 3.0m and

5.0m of the front lot line.

Side Yards The minimum side yard shall be 1.2m. The minimum corner side

yard shall be 3.0m

Rear Yard The minimum rear yard setback shall be 10.5m

Garage The garage shall be set back a minimum of 1.2m from one side lot

line and 0.5 from the rear lot line.

Porches and Steps Porches and associated steps may encroach to within 1.0m of the

front lot line and/or the corner side yard lot line. Porches must have

a minimum depth of 1.5m.

Street Townhouse with Rear Lane Typologies





Demonstration Streetscape

